GENERAL MOTORS FACILITY ACM REMEDIATION


Cadillac Emblem Replacement





Replacement of the Cadillac Wreath/Crest will require remediation of the ACM panels.


- Survey will be conducted to verify size for new emblem and determine number of ACM panels to be remediated.
- Refer to your O&M Manual to verify original supplier of ACM; Reynobond, Alucobond or Alpolic.



Existing Cadillac is removed from ACM

Multiple penetrations will exist that will not be covered by new emblem





Template is applied for ACM surface preparation, each panel marked





ACM panels are cleaned and prepped





Adhesive promoter is applied and quality checked for coverage



ACM plates shipped with factoryapplied TESA ACX adhesive Numbered ACM plates are test-fitted to each coordinating panel





Cover tape is removed to reveal adhesive, leaving lower panel tape covered for placement assistance





Panel is guided into place from bottom and then fitted to top corners





Remaining cover tape is removed to expose lower adhesive strips






Adhesive is set with pressure roller





Top Panels remediated and protective cover removed





Remaining plates installed and protective cover removed





Final remediated surface, ready for new emblem installation





NEW EMBLEM INSTALLATION

New emblem is placed and installed, connected to existing electrical





ACM REMEDIATED AND NEW EMBLEM INSTALLED

Start to finish time on site, approximately 6 hours; minimal disruption to the dealership.

